

# Pressure transducers HydroFox® DMU 08 T Level probe



### **Benefits**

- With integrated temperature measurement
- Compact and sturdy stainless steel design
- Integrated overvoltage protection
- Special calibration for all standard pressure units possible

# **Application**

For electronic, continuous level measurement, e.g. in wells, drilling holes, water, containers or in waste water systems. Suitable for groundwater, waste water (with optional FEP cable), diesel fuel and fuel oil.

# **Description**

Pressure transducers HydroFox® DMU 08 convert physical pressure into an electrical signal proportional to the pressure. HydroFox® DMU 08 uses a piezo-resistive silicon measuring cell.





# **Technical specifications**

### Measuring accuracy

Deviation from the characteristic curve according to IEC 60770 – limit point calibration (non-linearity, hysteresis, repeatability)  $\leq$  0/400 mbar <  $\pm$  0.5 % FSO > 0/400 mbar <  $\pm$  0.35 % FSO

### Measuring range

See ordering table

# Operating temperature range

Medium: -10/+70 °C
Ambient: -10/+70 °C
Storage: -25/+70 °C

# Temperature error band

 $\leq$  400 mbar:  $\leq$   $\pm$  1 % FSO In compensated range 0/70 °C > 400 mbar:  $\leq$   $\pm$  0.75 % FSO In compensated range 0/70

°C

### Dynamic characteristics

Response time: ≤ 10 ms

Probe

L x Ø: 129 x 26.5 mm

Material

Housing: Stainless steel 316 L Diaphragm: Stainless steel 316 L

Seals: FKM (Viton)
Cable: PUR

# **Options**

- FEP cable
- Other measuring ranges
- Screw connector kit
- Junction box
- Anchor clamp
- Extended weight

### Pressure transmission liquid

Silicone oil

### Supply voltage

Pressure: DC 12 – 30 V Temperature: DC 10 – 30 V

#### Output signal

4-20 mA, 2-wire

#### Load

 $R_{Max} = [(UB - UB_{Min})/0.02 A] \Omega$ 

### **Current input**

< 25 mA

### **Electrical protection**

Short circuit proof and protected against reverse polarity

### Electrical connection

PUR cable with integrated breather tube for reference to the ambient atmospheric

pressure

Cable length: 5 m

Degree of protection: IP 68 (EN 60529)

### CE conformity

EMC Directive 2014/30/EU RoHS Directive 2011/65/EU


Pressure Equipment Directive 2014/68/EU



2 / 6 www.afriso.com

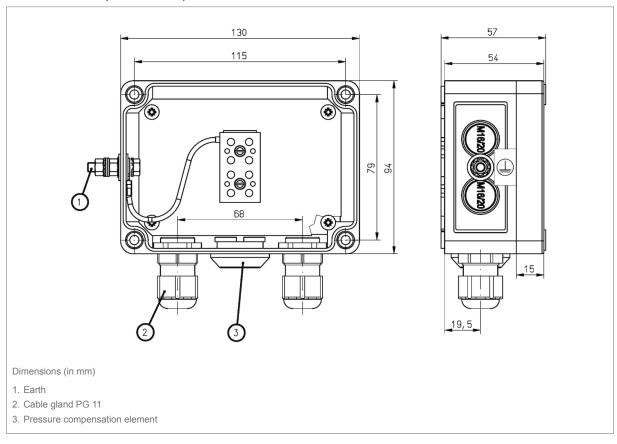


# **Detail views**



- 2. Digital display unit DA 12
- 3. Signalling device
- 4. HydroFox® DMU 08

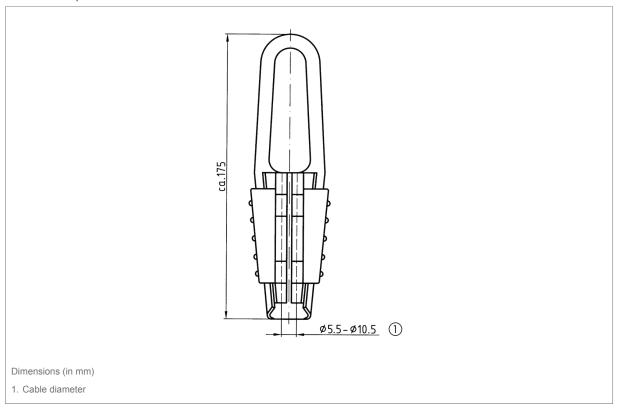
# Junction box with pressure relief port





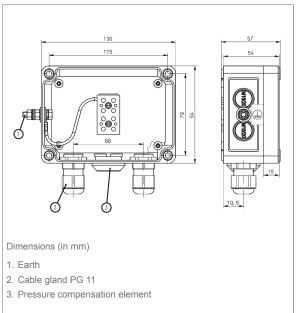


### **Anchor clamp**

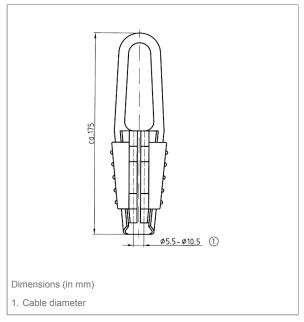


# **Technical drawings**

# Junction box with pressure relief port

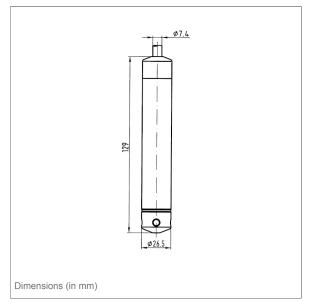


# Anchor clamp

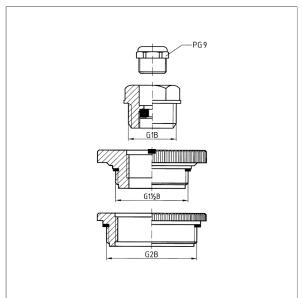




DMU 08 T - standard version



### Screw connector kit



# **Versions**

	Measuring range	Overload	Part no.
HydroFox® DMU 08 T	0/100 mbar	At least 5 x FS	31555T0070
HydroFox® DMU 08 T	0/160 mbar	At least 6 x FS	31556T0070
HydroFox® DMU 08 T	0/200 mbar	At least 4 x FS	31557T0070
HydroFox® DMU 08 T	0/250 mbar	At least 4 x FS	31558T0070
HydroFox® DMU 08 T	0/300 mbar	At least 4 x FS	31519T0070
HydroFox® DMU 08 T	0/400 mbar	At least 5 x FS	31559T0070
HydroFox® DMU 08 T	0/600 mbar	At least 8 x FS	31560T0070
HydroFox® DMU 08 T	0/1 bar	At least 5 x FS	31561T0070
HydroFox® DMU 08 T	0/1.6 bar	At least 6 x FS	31562T0070
HydroFox® DMU 08 T	0/2 bar	At least 4 x FS	31563T0070
HydroFox® DMU 08 T	0/2.5 bar	At least 4 x FS	31564T0070
HydroFox® DMU 08 T	0/4 bar	At least 5 x FS	31565T0070
HydroFox® DMU 08 T	0/6 bar	At least 6 x FS	31566T0070
HydroFox® DMU 08 T	0/10 bar	At least 4 x FS	31567T0070

Blue part no. = in-stock items





	Measuring range	Overload	Part no.
HydroFox® DMU 08 T	0/16 bar	At least 5 x FS	31568T0070
HydroFox® DMU 08 T	0/20 bar	At least 3 x FS	31569T0070
HydroFox® DMU 08 T	0/25 bar	At least 3 x FS	31570T0070
			Diverged as — in steel items

Blue part no. = in-stock items

